

Economic Snapshot

February 2024

, percentage change from previous quarter Based on ANZ-Roy Morgan Australian Consumer Confidence released 05 March 2024 "Based on ANB Monthly Business Survey released 10 April 2024 # Date of Publication figures based on those available at 11 April 2024

Cash Rates



4.35% 3.35%

Feb 2023

Nov 2023

Feb 2022

Consumer Price Index Australian All Groups*



Dec 2023 136.1

+4.1%_{^YoY}



Sep 2023 135.3

+**5.4%**^YoY



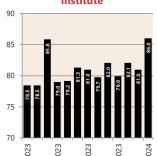
Dec 2022 130.8

+7.8%_{^YoY}

Interest Rates

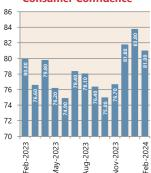






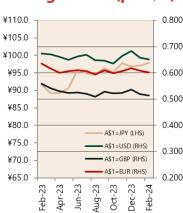
Feb-

ANZ-Roy Morgan Australian Consumer Confidence**

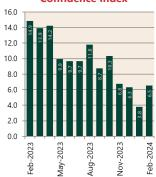


8,500.0

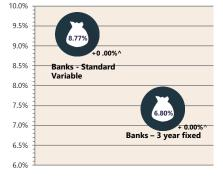
Exchange Rates (per \$A)



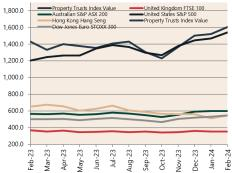
NAB Business
Confidence Index**



Housing Loan Lending Rates Indicator



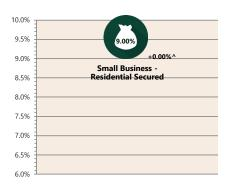
Share Prices and Indices



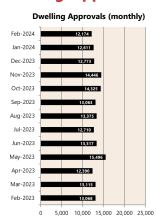
Feb-

Apr 23 - Apr 24 - Apr 24 - Apr 25 - Apr 27 - Apr

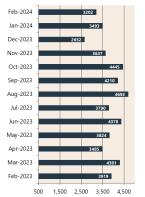
Business Loan Lending Rates Indicator



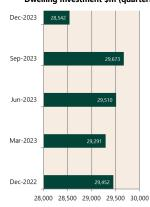
Private Sector Dwelling Approvals



Non-Residential Approvals \$m (monthly)



Dwelling Investment \$m (quarterly)



N.B. This data is compiled using publicly available publications which are produced in arrears to the current month.