

Economic Snapshot

April 2024

Cash Rates



4.35% 3.60%

Apr 2024

Jan 2024

Apr 2023

Consumer Price Index Australian All Groups*



Mar 2024 137.4

+3.6%_{^YoY}



Dec 2023 136.1

+4.1%^YoY



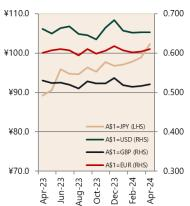
Mar 2023 132.6

+7.0%_{^YoY}

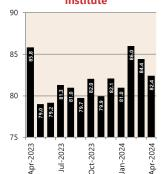
Interest Rates





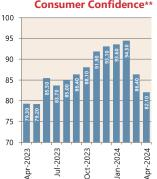


Westpac - Melbourne Institute

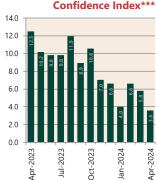


Apr-

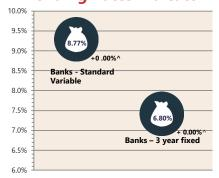
ANZ-Roy Morgan Australian Consumer Confidence**



NAB Business

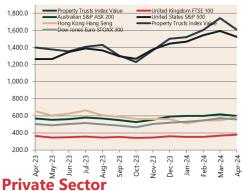


Housing Loan Lending Rates Indicator



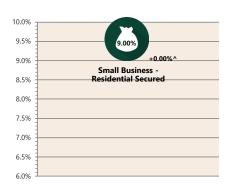
Share Prices and Indices

Jan-

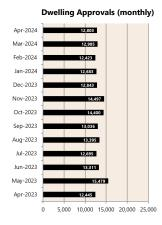


8,500.0 All Ordinaries 7.500.0 7,000.0 6,500.0 6.000.0 May-23 Aug-23 Jul-23 Feb-24 Apr-Sep-

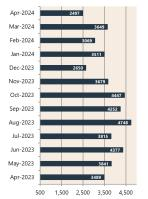
Business Loan Lending Rates Indicator



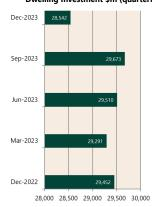
Dwelling Approvals



Non-Residential Approvals \$m (monthly)



Dwelling Investment \$m (quarterly)



N.B. This data is compiled using publicly available publications which are produced in arrears to the current month.