

# **Economic Snapshot**

July 2024

^ percentage change from previous quarter \* Based on ABS CPI released 31 July 2024 Based on ANZ-Roy Morgan Australian Consumer Confidence released 26 July
\*\*\* Based on NAB Monthly Business Survey released 14 August
# Date of Publication figures based on those available at 28 August

#### **Cash Rates**



4.35% 4.10%

Jul 2024

Apr 2024

Jul 2023

### **Consumer Price Index Australian All Groups\***



Jun 2024 138.8

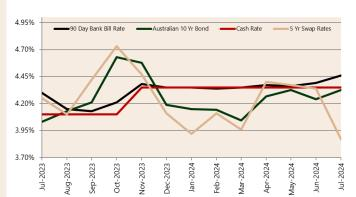
+3.8%<sub>^YoY</sub>



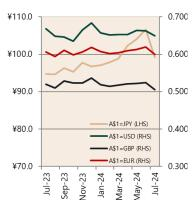
Mar 2023 137.4 +3.6%^YoY

Mar 2023 133.7 +6.0%<sub>^YoY</sub>

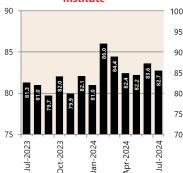
#### **Interest Rates**







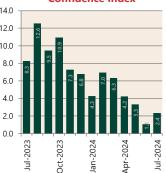




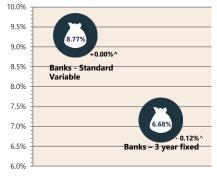
# **ANZ-Roy Morgan Australian**



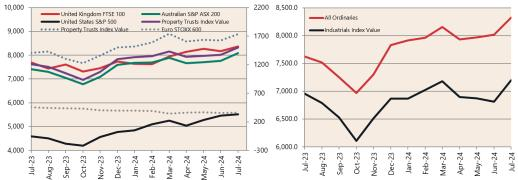
**NAB Business** Confidence Index<sup>3</sup>



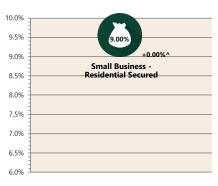
# **Housing Loan Lending Rates Indicator**



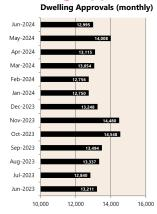
#### **Share Prices and Indices**



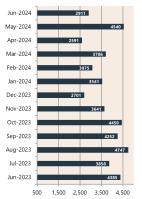
# **Business Loan Lending Rates Indicator**



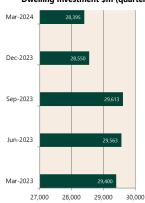
# **Private Sector Dwelling Approvals**



#### Non-Residential Approvals \$m (monthly)



#### Dwelling Investment \$m (quarterly)



N.B. This data is compiled using publicly available publications which are produced in arrears to the current month.