

# **Economic Snapshot**

June 2024

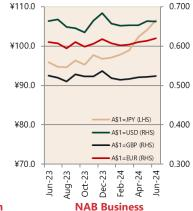
^ percentage change from previous q \* Based on ABS CPI released 31 July \* Based on ANZ-Roy Morgan Australian Consumer Confidence released 27 July 2024 \*\*\* Based on NAB Monthly Business Survey released 10 July 2024 # Date of Publication figures based on those available at 01 August 2024

## **Cash Rates**

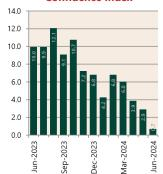


## **Interest Rates**

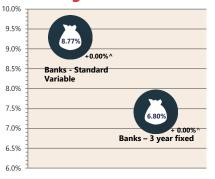
# **Exchange Rates (per \$A)**



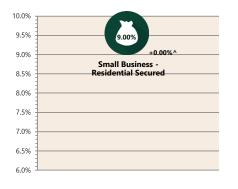
Confidence Index<sup>3</sup>

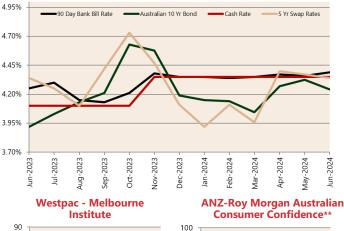


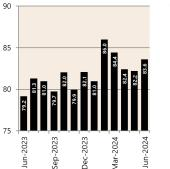
#### **Housing Loan** Lending Rates Indicator



## **Business Loan** Lending Rates Indicator



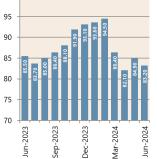




# Consumer Confidence\*\*

2024

-un



# Share Prices and Indices

**Private Sector** 

Dwelling Approvals

Dwelling Approvals (monthly)

3,115

3.054

12 240

13 494

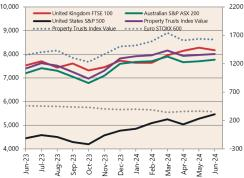
13.337

13 2 1 1

12.000

14,000

2,756

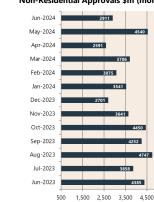


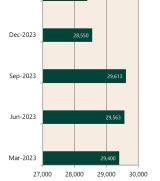


Mar-2024

Non-Residential Approvals \$m (monthly)







N.B. This data is compiled using publicly available publications which are produced in arrears to the current month.

Jun-2024

May-2024

Apr-2024

Mar-2024

Feb-2024

Jan-2024

Dec-2023

Nov-2023

Oct-2023

Sep-2023

Aug-2023

Jul-2023

Jun-2023

10,000

The information provided within this research report should be regarded solely as a general guide. We believe that the information herein is accurate however no warranty of accuracy or reliability is given in relation to any advice or information contained in this publication and nor any responsibility for any loss or damage whatsoever arising in any way for any representation, act or omission, whether expressed or implied (including responsibility to any person or entity by reason of negligence) is accepted by Preston Rowe Paterson Australasia Pty Ltd.

16.000