

Economic Snapshot

September 2024

** Based on ANZ-Roy Morgan Australian Consumer Confidence released 27 September

*** Based on NAB Monthly Business Survey released 09 October

Date of Publication figures based on those available at 23 October

Cash Rates



4.35% 4.10%

Sep 2024

Jun 2024

Sep 2023

Consumer Price Index Australian All Groups*



Jun 2024 138.8

+3.8%_{^YoY}



Mar 2023 137.4

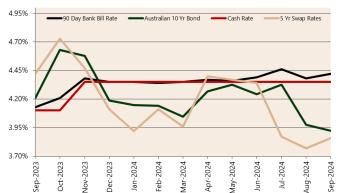
+3.6%^YoY



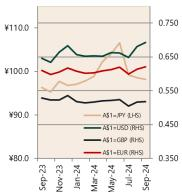
Jun 2023 133.7

+6.0%_{^YoY}

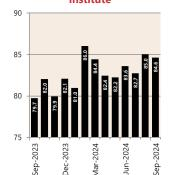
Interest Rates



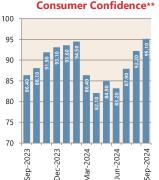




Westpac - Melbourne Institute

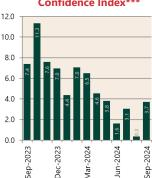


ANZ-Roy Morgan Australian Consumer Confidence**

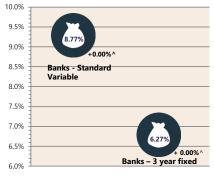


Mar-

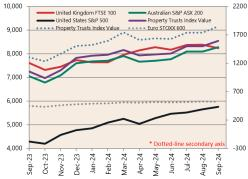
NAB Business Confidence Index³

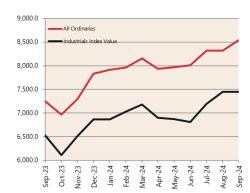


Housing Loan Lending Rates Indicator

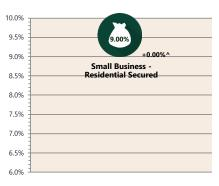


Share Prices and Indices

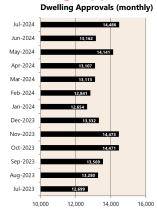




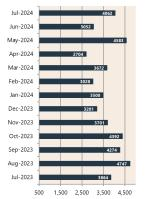
Business Loan Lending Rates Indicator



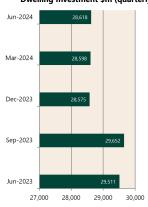
Private Sector Dwelling Approvals



Non-Residential Approvals \$m (monthly)



Dwelling Investment \$m (quarterly)



N.B. This data is compiled using publicly available publications which are produced in arrears to the current month.