

Economic Snapshot

November 2024

** Based on ANZ-Roy Morgan Australian Consumer Confidence released 20 December *** Based on NAB Monthly Business Survey released 11 December # Date of Publication figures based on those available at 24 December

Cash Rates



4.35% 4.35%

Nov 2024

Aug 2024

Nov 2023

Consumer Price Index Australian All Groups*



Sep 2024 139.1 +2.8%_{^YoY}

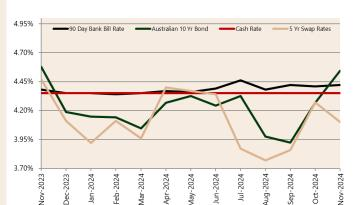
Jun 2024



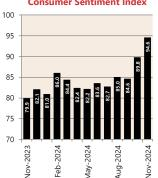
138.8 +3.8%_{^YoY}

Sep 2023 135.3 +5.4%_{^YoY}

Interest Rates

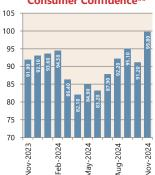


Westpac - Melbourne Institute Consumer Sentiment Index



eb-

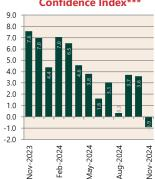
ANZ-Roy Morgan Australian Consumer Confidence**



Exchange Rates (per \$A)

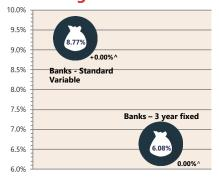


NAB Business Confidence Index

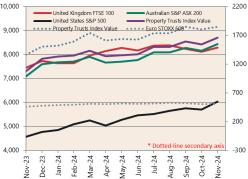


Feb-

Housing Loan Lending Rates Indicator

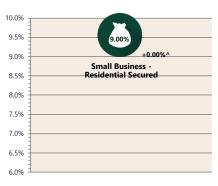


Share Prices and Indices

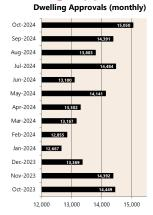


9.000.0 All Ordinaries 8.000.0 7,500.0 7,000.0 6 500 0 6,000.0 Nov-23 Dec-23 Jan-24 Feb-24 Apr-24 Sep-24 Jul-24

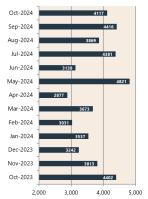
Business Loan Lending Rates Indicator



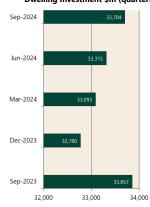
Private Sector Dwelling Approvals



Non-Residential Approvals \$m (monthly)



Dwelling Investment \$m (quarterly)



N.B. This data is compiled using publicly available publications which are produced in arrears to the current month.